ISSN 2176-462X

DOI: 10.37779/nt.v23i3.4390

PHOTODEGRADATION OF ORGANIC COMPOUNDS FROM TITANATES: A REVIEW

FOTODEGRADAÇÃO DE COMPSOTOS ORGÂNICOS A PARTIR DE TITANATOS: UMA REVISÃO

Sthéfany Nunes Loureiro¹, Daniel Moro Druzian², Leandro Rodrigues Oviedo³, Joana Bratz Lourenço⁴ e William Leonardo da Silva⁵

ABSTRACT

Contamination of wastewater for dyes; such as Rhodamine B (RhB), Methylene Blue (MB), and Methyl Orange (MO), has caused environmental problems, such as an imbalance in the aquatic ecosystem and a decrease in photosynthetic activity. Thus, for the treatment of waste in water, advanced oxidative process (AOPs) is used, such as the heterogeneous photocatalysis, in which they have been used in the photodegradation of organic pollutants, enabling the use of alternative materials (nanocatalysts). Titanates (TiO₂X) have opticalelectronic properties, such as the absorption of a wide range of light and semiconductor behavior, presenting catalytic activity. The analysis of this review in the *ScienceDirect* and *Scopus* databases (2017 - Nov 2022) allowed us to demonstrate the different types of titanates with Al⁺², Bi⁺⁴, Na⁺², and W⁺⁴ ions for photodegradation of dyes resulting in high percentages of degradation (>80%) mainly due to the formation of free radicals ((•OH) and (•O)) causing oxidation processes in organic compounds. Moreover, properties directly affected the degradation results, such as surface area (allowing an increase in interactions with organic compounds) and band gap energy (allowing the application under visible light). The tendency is that different types of titanates (with metallic ions) are more researched and investigated mainly for photocatalytic applications, allowing the understanding of the synergism mechanism between Ti and metallic ions, to meet sustainable development and the generation of clean energy.

Keywords: Dyes, organic pollutants, sustainability, titanates, visible-light photocatalysis.

RESUMO

A contaminação de águas residuais por corantes; como Rodamina B (RhB), Azul de Metileno (MB) e Alaranjado de Metila (MO), tem causado problemas ambientais, como um desequilíbrio no ecossistema aquático e uma diminuição na atividade fotossintética. Deste modo, para o tratamento de resíduos em água são utilizados os processos oxidativos avançados (POAs), como o processo de fotocatálise heterogênea, no qual, têm sido utilizados na fotodegradação de poluentes orgânicos, possibilitando o uso de materiais alternativos (nanocatalisadores). Assim, titanatos (TiO₂X) possuem propriedades óptico-eletrônicas, como a absorção de uma ampla gama de luz e comportamento semicondutor, apresentando atividade catalítica. A análise desta revisão consistiu em procurar nas bases de dados ScienceDirect e Scopus (2017 - Nov 2022) permitindo demonstrar os diferentes tipos de titanatos com íons de Al⁺², Bi⁺⁴, Na⁺² e W⁺⁴ para fotodegradação de corantes resultando em elevadas porcentagens de degradação (>80%) principalmente devido à formação de radicais

¹ Chemical Engineering Course, Franciscan University, Santa Maria-RS, Brazil. E-mail: s.loureiro@ufn.edu.br

² Nanoscience Graduate Program, Franciscan University, Santa Maria-RS, Brazil. E-mail: daniel.druzian@ufn.edu.br

³ Nanoscience Graduate Program, Franciscan University, Santa Maria-RS, Brazil. E-mail: leandro.oviedo@ufn.edu.br

⁴ Chemical Engineering Course, Franciscan University, Santa Maria-RS, Brazil. E-mail: joana.lourenco@ufn.edu.br

⁵ Nanoscience Graduate Program, Franciscan University, Santa Maria-RS, Brazil. E-mail: w.silva@ufn.edu.br

livres ((•OH) e (•O)) ocasionando processos de oxidação em compostos orgânicos. Além disso, propriedades afetaram diretamente os resultados de degradação como área superficial (permitindo um aumento nas interações com os compostos orgânicos) e energia de band gap (possibilitando a aplicação na visível). A tendência é que diferentes tipos de titanatos (com íons metálicos) sejam mais pesquisados e investigados principalmente para aplicações fotocatalíticas, possibilitando o entendimento do mecanismo do sinergismo entre o Ti e os íons metálicos indo ao encontro do desenvolvimento sustentável e a geração de energia limpa.

Palavras-chave: Corantes, poluentes orgânicos, sustentabilidade, titanatos, fotocatálise de luz visível.

INTRODUCTION

The deterioration of wastewater quality has increased considerably, mainly due to the expansion of human industrial activities caused by the release of untreated or partially treated effluents occasioning adverse effects on the environment and human health. (YENNAWAR; BHOSLE; SHAIKH, 2014). Thus, the textile industry is characterized as one of the potentially polluting industrial sectors since it consumes a large volume of water in the coloring and finishing processes of products (generally precious stones), generating about 700.000 tons of wastewater contaminated for synthetic organic dyes (SAMSAMI *et al.*, 2020).

Dyes consist of organic pollutants of considerable chemical stability, highly soluble in water, low biodegradability and carcinogenic for nature directly affecting our lives, being difficult to remove in wastewater by conventional treatment processes, such as physicochemical processes (e.g. coagulation and chemical precipitation) and biological (e.g. aerobic and anaerobic systems) (ATUL *et al.*, 2013; DONKADOKULA *et al.*, 2020; LEDAKOWICZ; PAŹDZIOR, 2021). Thus, advanced treatment processes (such as adsorption and heterogeneous photocatalysis) are popularly adopted due to its versatility, selectivity and high ability to remove persistent organic pollutants (NETO *et al.*, 2018; BABU *et al.*, 2019; HUA; LINA; HU, 2019).

Heterogeneous photocatalysis stands out as an alternative since it has great potential for a series of complex organic compounds, such as dyes and drugs (UDDIN *et al.*, 2012; BAGAL; GOGATE, 2014; SKIKER *et al.*, 2018; MURARO *et al.*, 2020). Thus, the heterogeneous photocatalysis process (Figure 1) consists of the photoactivation of a catalyst (semiconductor), under solar or ultraviolet radiation, promoting the generation of oxidization reactions induced onto the surface catalyst (FOTEINIS *et al.*, 2018). During this process, free radicals are formed, generally hydroxyl (•OH), capable of reacting non-selectively with several resistant organic compounds, mineralizing them in non-toxic forms, such as CO₂ and H₂O (ABBASI *et al.*, 2018).

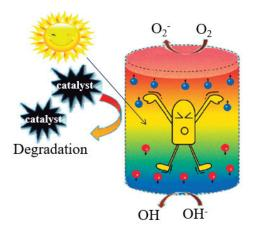
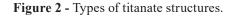
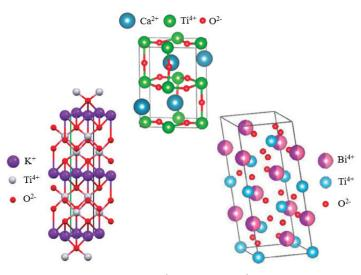


Figure 1 - Scheme of the heterogeneous photocatalysis process.

Source: Author's construction.

Parallelly, titanium dioxide (TiO₂) is a semiconductor material with band gap of the 3.2 eV, with photocatalytic properties, generally, in the application of heterogeneous photocatalysis, it causes the conduction of the electronic transition from the lowest stable valence band to the empty conduction band, mineralizing high energy organic molecules through visible radiation and oxygen in the suspension (GERHARDT; JELL; BOCCACCINI, 2007; RODRÍGUEZ-GONZÁLEZ; TERASHIMA; FUJISHIMA, 2019). Thus, titanates are inorganic compounds whose composition dominates the titanium oxides, usually, the Ti⁴⁺ cation, have mechanical, bioactive, and photocatalytic properties and can be synthesized utilizing the citrate/EDTA, sol-gel, metal-organic decomposition, solid-state reaction, assisted by hydrogen peroxide, hydrothermal and solvothermal (HECTOR; WIGGIN, 2004; PARK *et al.*, 2005; KIDCHOB *et al.*, 2009, 2010). Thus, titanates have been used in the photodegradation of dyes, which can adsorb and degrade with high efficiency (WANG *et al.*, 2013). Figure 2 shows the types of titanate structures with different ions.





Source: Author's construction.

In this context, the present work aims to present a bibliographic review qualitative and exploratory of the titanates, highlighting the application of heterogeneous photocatalysis for the photodegradation of dyes. Thus, the research was realized using the *ScienceDirect* (https://www.sciencedirect.com/) and *Scopus* (https://www.scopus.com/) platforms. (https://www.scopus.com) from 2017 to Nov 2022. The novelty of the work showed the different types of titanates for application for the photodegradation of dyes.

METHODOLOGY

The realization consisted of the analysis of articles on the *ScienceDirect* (https://www.sciencedirect.com) and *Scopus* (https://www.scopus.com) platforms, following the Boolean logic, from 2017 to November 2022, demonstrating the different types of titanates for photodegradation of dyes utilizing heterogeneous photocatalysis. Moreover, the following words were used for the search: 'photodegradation' and 'titanates' and their respective descriptors in English: All the studies analyzed were those that presented the theme described, aiming to analyze the main mechanisms and parameters (properties) that directly affect the photodegradation of dyes.

RESULTS AND DISCUSSIONS

Figure 3 presents the articles found on the platforms *Science Direct* and *Scopus* from 2017 to November 2022 (period selected to draw an overview in the last 5 years).

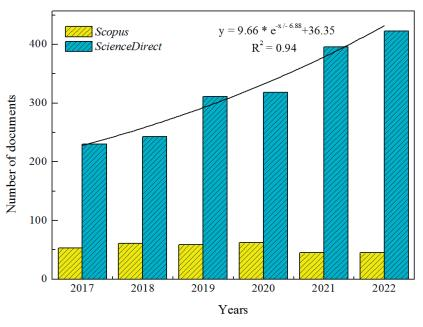


Figure 3 - Published papers for years in the Science Direct and Scopus databases (2017- nov. 2022).

Source: Author's construction.

According to Figure 3, 1923 and 329 scientific articles were found in the *ScienceDirect* and *Scopus* databases, respectively, where 6 papers were chosen due to their greater compatibility with the theme of the review study. Briefly, the topic of titanates with application in photodegradation (dyes and organic pollutants) showed a growing trend of published articles correlating the different properties of titanates (surface area, particle size and band gap energy) with the percentage of degradation of the organic pollutant. The increase in the number of articles was possibly due to the new research involving photocatalytic properties with applications for photodegradation and energy generation. Furthermore, the increase in the number of articles occurs on both platforms (database) from 2017 to October 2022, showing a percentage increase of articles in *ScienceDirect* of 183.9%, denoting a current, important and relevant topic. Moreover, the differences found in the databases may be due to the number of journals associated with the *Scopus* platforms and *ScienceDirect*.

Table 1 presents the main results found for the photodegradation of dyes used in titanates on the *ScienceDirect* and *Scopus* platforms (2017-2022). It is worth mentioning that the selected articles contemplated in detail the use of titanates in the photodegradation of organic compounds.

| Titanates | Methodological aspects | Properties | Conditions | Photodegradation (%) | Reference |
|--|--|--|--|---|---------------------------------------|
| Titanate nanotubes (TNTs) | Hydrothermal/ Photodegradation crystal violet (CV) | $S_{BET} = 187 \text{ m}^2 \text{ g}^{-1}$ | TNTs = [3 g L ⁻¹], $CV = [20 \text{ mg } L^{-1}]$ and pH = 6.8 | 75 after 360 min (under ultraviolet radiation) | MOHANTYA; MOULICKB; MAJIA, 2020 |
| Ni-TNTs | Hydrothermal/ Photodegradation MB | $S_{BET} = 72.7 \text{ m}^2 \text{ g}^{-1}$ | Ni-TNTs = $[0.05 \text{ g } \text{L}^{-1}]$, MB = $[100 \text{ mg } \text{L}^{-1}]$ and pH = 7 | 97 after 180 min (under visible radiation) | SALEH et al., 2021 |
| Al ₂ TiO ₅ | Sol-gel/ Photodegradation MB | $S_{BET} = 21.1 \text{ m}^2 \text{ g}^{-1};$ Eg = 2.88 eV | $Al_2 TiO_5 = [0.2 \text{ g } L^{-1}],$ $MB = [2.5 \text{ mg } L^{-1}]$ and $pH = 9$ | 46.7 after 60 min (under visible radiation) | AZARNIYA et al., 2020 |
| $g-C_3N_4/$ $Bi_4Ti_3O_{12}$ | Electrospinning/ Photodegradation MO and RhB | $S_{BET} = 78.6 \text{ m}^2 \text{ g}^{-1};$ Eg = 2.55 eV | $g-C_{3}N_{4}/Bi_{4}Ti_{3}O_{12} = [0.02 \text{ g } \text{L}^{-1}],$ $MB = [20 \text{ mg } \text{L}^{-1}]$ | RhB = 96.99 and MO = 80.72 after 30 min (under visible radiation) | SHI <i>et al.</i> , 2021 |
| TNTs-W | Hydrothermal/ Photodegradation MB and basic violet 3 (BV3) | $S_{BET} = 237 \text{ m}^2 \text{ g}^{-1};$ Eg = 2.55 eV | TNTs-W = [1 g L ⁻¹], MB and BV3 = [30 mg L ⁻¹] | MB = 98.3 and BV3 = 72.58 after 180 min (under visible radiation) | MDLOVU et al., 2022 |
| Bi ₁₂ TiO ₂₀ / BiFeO ₃ | Coprecipitation/ Photodegradation MO | nanoparticles of ~17 nm in diameter | $Bi_{12}TiO_{20}/BiFO_{3} =$ [0.1 g L ⁻¹], MO = [8 mg L ⁻¹] and pH = 3 | 100 after 40 min (under ultraviolet radiation) | SKIKER et al., 2018 |

Table 1 - Studies for different titanates for the application in photodegradation of dyes onScienceDirect and Scopus platforms (2017- nov. 2022).

Source: Author's construction.

Titanate nanotubes (TNTs) degrade around 95% of the CV over 6 h, this can be explained due to the adsorption efficiency, which increases until the number of available sites is active, the remaining minimum numbers of photocatalyst, being able to degrade the CV in the presence of light-UV and amount of oxygen by the transfer of electrons from the photocatalyst (GUPTA; PAL; SAHOO,

2006; TACHIKAWA *et al.*, 2006). TNTs were used to decrease the band gap energy and to increase the surface area of TiO_2 (187 m² g⁻¹), resulting in increased mass transfer and external diffusion of dye molecules (MOHANTYA; MOULICKB; MAJIA, 2020).

The possibility of producing Ni-doped TNTs by the heavy metal's adsorption process showed increased properties (surface area and electronic properties) being promising and multifunctional for the photodegradation of organic pollutants (OVCHINNIKOV *et al.*, 2016; WANG *et al.*, 2018). Thus, doping with Ni provided functional groups on the surface of TNTs, increasing interactions electrostatic with MB, and resulting in high photodegradation (SALEH *et al.*, 2021).

The photocatalytic activity of Al_2TiO_5 was higher in an alkaline medium mainly due to the generation of hydroxyl radicals causing improved adsorption of the MB dye onto the catalyst surface and effectively separating the charge carriers involved (BOUANIMBA *et al.*, 2015; JASEELA; GARVASIS; JOSEPH, 2019). Al was used to decrease the band gap energy from 3.2 eV to 2.88 eV, increasing the photodegradation of the methylene blue dye due to the increase in reactive oxygen species generation (AZARNIYA *et al.*, 2020).

The nanocomposite $g-C_{3}N_{4}/Bi_{4}Ti_{3}O_{12}$ showed improved and persistent photocatalytic behavior for the organic pollutants MO and RhB, this can be attributed to the high specific surface increasing visible light absorption and the efficiency of photoinduced charge separation through the crystalline structure combination of compounds (TANG; ZOU; YE, 2003; SARAY *et al.*, 2020). Moreover, the addition of g-C₃N₄ provided an increase in functional groups, causing an increase in the number of active sites improving adsorption (SHI *et al.*, 2021).

The TNTs doped with 5% W showed high photodegradation of the MB and BV3 dyes, where the process was summarized in the diffusion of mass species (dyes) to the surface of the TNTs with the help of the driving force (concentration gradient and temperature of the phase homogeneous) (HABIBI; HASSANZADEH; MAHDAVI, 2005; YADAV *et al.*, 2017). The doping of W in the TNTs provided an increase in the adsorption capacity of the dye molecules through the channels on the surface of the TNTs, possibly due to the lower energy and heat of adsorption (ABAD; BÖHME; ROMÁN, 2004; MDLOVU *et al.*, 2022).

The $\text{Bi}_{12}\text{TiO}_{20}/\text{BiFeO}_3$ nanocomposite showed high photocatalytic activity, with the adsorption process playing a crucial role in photocatalytic efficiency due to electrostatic interactions between the nanocomposite and the dye molecules (KIM *et al.*, 2014). Two main parameters can affect the photocatalytic activity such as; crystallinity (the crystal structure presented fewer defects causing an increase in electron-hole pairs) and particle size (the smaller the particle size, the more reactive the nanocatalyst surface will be, accelerating chemical reactions with the target molecule) (ZHANG *et al.*, 2007; SOLTANI; ENTEZARI, 2013; SKIKER *et al.*, 2018).

According to Table 1, different types of titanates were found, with bismuth titanate $(Bi_xTi_yO_z)$ being the most used for the photodegradation of dyes increasing the surface area and providing high adsorption and photocatalytic activity (ZAMBRANO; NAVÍO; HIDALGO, 2019). Moreover, the choice of metal has consisted of the chemical composition of the titanate due to the modification in the crystalline structure causing different properties. Parallelly, the hydrothermal synthesis of titanates was the most used due to the ease of the method of doping the titanates with other elements such as; Ni, Fe, Al, Na, and W. Moreover, parameters such as surface area and band gap energy of titanates directly affect the heterogeneous photocatalysis process. Briefly, the photocatalysis process using the titanates consisted of producing hydroxyl radicals and super oxygen to degrade the dyes (MB, MO, RhB and CV, and BV3) transforming them into H₂O and CO₂, where the limiting step is the interaction of the organic pollutant (cationic or anionic) with the titanates. The nature of the dye is decisive as molecular mass and surface charge are factors influenced the steps of heterogeneous photocatalysis.

CONCLUSION

This review presented the different types of titanates (TNTs, Al_2TiO_5 , and $Bi_4Ti_3O_{12}$) applied for the photodegradation heterogeneous of the dyes. Thus, the process of photodegradation of dyes utilizing titanates consisted of high percentages of degradation (>80%) due to the metallic ions in the structures of the titanates enabling the formation of free radicals (e.g. •OH and •O) causing the oxi-reduction process of the organic pollutants (dyes). Moreover, the properties such as surface area and bang gap energy affect the adsorption process and heterogeneous photocatalysis, providing an increase in the interactions of the catalyst and the target molecule. The tendency is that titanates with different types of metal ion doping are more researched and used mainly for photocatalytic applications, enabling sustainable development and clean energy generation.

FUTURE PERSPECTIVES

The tendency is that they produce/synthesize different types of titanates (with different metallic ions) always searching to improve the physical-chemical, biological, optical, mechanical, and especially electronic properties. Furthermore, the research and investigation of new titanates are important and relevant, as most articles do not provide detailed explanations of the synergism mechanism between titanium particles with others. However, the titanates approach correlating with experimental designs would facilitate the understanding of photocatalytic properties.

ACKNOWLEDGEMENTS

The authors would like to dedicate the acknowledgments to the Franciscan University and CNPq (National Council for Scientific and Technological Development - PROBIC) for the opportunity to carry out this research, as well as for the available resources and infrastructure offered to us.

REFERENCES

ABAD, J.; BÖHME, O.; ROMÁN, E. Dissociative adsorption of NO on TiO₂ (1 1 0) argonion bombarded surfaces. **Surface Science**, v. 549, p. 134-142, 2004. DOI: 10.1016/j.susc.2003.11.031.

ABBASI, M.; RAFIQUE, U.; MURTAZA, G.; ASHRAF, M.A. Synthesis, characterization and photocatalytic performance of ZnS coupled Ag₂S nanoparticles: A remediation model for environmental pollutants. **Arabian Journal of Chemistry**, v. 11, p. 827-837, 2018. DOI: 10.1016/j.arabjc.2017.12.017.

ATUL, V.W.; GAIKWAD, G.S.; DHONDE, M.G.; KHATY, N.T.; THAKARE, S.R. Removal of organic pollutant from water by heterogenous photocatalysis: A review. **Research Journal of Chemistry and Environment**, v. 17, p. 84-94, 2013.

AZARNIYA, A.; SOLTANINEJAD, M.; ZEKAVAT, M.; BAKHSHANDEH, F.; HOSSEINI, H.R.M.; AMUTHA, C.; RAMAKRISHNA, S. Application of nanostructured aluminium titanate (Al₂TiO₅) photocatalyst for removal of organic pollutants from water: Influencing factors and kinetic study. **Materials Chemistry and Physics**, v. 256, p. 123740-123752, 2020. DOI: 10.1016/j.matchemphys. 2020.123740.

BABU, S.G.; KARTHIK, P.; JOHN, M.C.; LAKHERA, S.K.; KUMAR, M.A.; KHIM, J.; NEPPOLIAN, B. Synergistic effect of sono-photocatalytic process for the degradation of organic pollutants using CuO-TiO₂/rGO. **Ultrasonics Sonochemistry**, v. 50, p. 218-223, 2019. DOI: 10.1016/ j.ultsonch.2018.09.021.

BAGAL, M.V.; GOGATE, P.R. Degradation of diclofenac sodium using combined processes based on hydrodynamic cavitation and heterogeneous photocatalysis. **Ultrasonics Sonochemistry**, v. 21, p. 1035-1043, 2014. DOI: 10.1016/j.ultsonch.2013.10.020.

BOUANIMBA, N.; LAID, N.; ZOUAGHI, R.; SEHILI, T. Effect of pH and inorganic salts on the photocatalytic decolorization of methyl orange in the presence of TiO₂ P25 and PC500. **Desalination and Water Treatment**, v. 53, p. 951-963, 2015. DOI: 10.1080/19443994.2013.848667.

DONKADOKULA, N.Y.; KOLA, A.K.; NAZ, I.; SAROJ, D. A review on advanced physico chemical and biological textile dye wastewater treatment techniques. **Reviews in Environmental Science and Bio/Technology**, v. 19, p. 543-560, 2020. DOI: 10.1007/s11157-020-09543-z.

FOTEINIS, S.; BORTHWICK, A.G.; FRONTISTIS, Z.; MANTZAVINOS, D.; CHATZISYMEON, E. Environmental sustainability of light-driven processes for wastewater treatment applications. **Journal of Cleaner Production**, v. 182, p. 8-15, 2018. DOI: 10.1016/j.jclepro.2018.02.038.

GE, Y.; LUO, H.; HUANG, J.; ZHANG, Z. Visible-light-active TiO₂ photocatalyst for efficient photodegradation of organic dyes. **Optical Materials**, v. 115, p. 111058-111066, 2021. DOI: 10.1016/j.optmat.2021.111058.

GERHARDT, L.; JELL, G.; BOCCACCINI, A. Titanium dioxide (TiO₂) nanoparticles filled poly (D,L lactid acid) (PDLLA) matrix composites for bone tissue engineering. Journal of Materials Science: Materials in Medicine, v. 18, p. 1287-81298, 2007. DOI: 10.1007/s10856-006-0062-5.

GUPTA, A.K.; PAL, A.; SAHOO, C. Photocatalytic degradation of a mixture of Crystal violet (Basic Violet 3) and Methyl red dye in aqueous suspensions using Ag⁺ doped TiO₂, Dye. **Pigment**, v. 69, p. 224-232, 2006. DOI: 10.1016/j.dyepig.200504.001.

HABIBI, M.H.; HASSANZADEH, A.; MAHDAVI, S. The effect of operational parameters on the photocatalytic degradation of three textile azo dyes in aqueous TiO₂ suspensions. Journal of **Photochemistry and Photobiology A: Chemistry**, v. 172, p. 89-96, 2005. DOI: 10.1016/j.jphoto-chem.2004.11.009.

HECTOR, A.L.; WIGGIN, S.B. Synthesis and structural study of stoichiometric Bi₂Ti₂O₇ pyrochlore. **Journal of Solid State Chemistry**, v. 177, p. 139-145, 2004. DOI: 10.1016/S0022-4596(03)00378-5.

HUA, H.; LINA, Y.; HU, Y.H. Core-shell structured TiO_2 as highly efficient visible light photocatalyst for dye degradation. **Catalysis Today**, v. 341, p. 90-95, 2019. DOI: 10.1016/j.cattod.2019.01.077.

JASEELA, P.K.; GARVASIS, J.; JOSEPH, A. Selective adsorption of methylene blue (MB) dye from aqueous mixture of MB and methyl orange (MO) using mesoporous titania (TiO₂)-poly vinyl alcohol (PVA) nanocomposite. **Journal of Molecular Liquids**, v. 286, p. 110908-110920, 2019. DOI: 10.1016/ j.matchemphys.2020.123740.

KIDCHOB, T.; LUCA, A.; MALFATTI, L.; MARONGIU, D.; STEFANO, A.; ENZO, S.; INNOCENZI, P. Formation of Cerium Titanate, CeTi₂O₆, in Sol-Gel Films Studied by XRD and Far Infrared Spectroscopy. **Journal of Sol-Gel Science and Technology**, v. 52, p. 356-361, 2009. DOI: 10.1007/ s10971-009-2047-6.

KIDCHOB, T.; MALFATTI, L.; MARONGIU, D.; ENZO, S.; INNOCENZI, P. Microestructurasde-titanatos-de-bismuto-III-con-propiedades-fotocatalticas-para-la-conversion-de-4-nitrofenol-a-4-aminofenol. Journal of the American Ceramic Society, v. 93, p. 2897-2904, 2010.

KIM, W.J.; PRADHAN, D.; MIN, B.K.; SOHN, Y. Adsorption/photocatalytic activity and fundamental natures of BiOCl and $BiOCl_xI_{1-x}$ prepared in water and ethylene glycol environments, and Ag and Au-doping effects. **Applied Catalysis B: Environmental**, v. 147, p. 711-725, 2014. DOI: 10.1016/ j.apcatb.2013.10.008.

LEDAKOWICZ, S.; PAŹDZIOR, K. Recent Achievements in Dyes Removal Focused on Advanced Oxidation Processes Integrated with Biological Methods. **Molecules**, v. 26, p. 870-887, 2021. DOI: 10.3390/molecules26040870.

MDLOVU, N.V.; YANG, N.C.; LIN, K.S.; CHANG, C.J.; DINH, K.T.; LIN, Y.G. Formulation and characterization of W-doped titania nanotubes for adsorption/photodegradation of methylene blue and basic violet 3 dyes. **Catalysis Today**, v. 388, p. 36-46, 2022. DOI: 10.1016/j.cattod.2021.03.015.

MOHANTYA, S.; MOULICKB, S.; MAJIA, S.K. Adsorption/photodegradation of crystal violet (basic dye) from aqueous solution by hydrothermally synthesized titanate nanotube (TNT). Journal of Water Process Engineering, v. 37, p. 101428-101439, 2020. DOI: 10.1016/j.jwpe.2020.101428.

MURARO, P.C.L.; MORTARI, S.R.; VIZZOTTO, B.S.; CHUY, G.; SANTOS, C.; BRUM, L.F.W.; SILVA, W.L. Iron oxide nanocatalyst with titanium and silver nanoparticles: Synthesis, characterization and photocatalytic activity on the degradation of Rhodamine B dye. **Scientific Reports**, v. 10, p. 3059-3066, 2020. DOI: 10.1038/s41598-020-59987-0.

NETO, J.F.D.; PEREIRA, D.S. DA-SILVA, V.C.; FERREIRA, H.C.; NEVES, G.A.; MENEZES, R.R. Study of equilibrium and kinetic adsorption of rhodamine B onto purified bentonite clays. **Cerâmica**, v. 64, p. 598-607, 2018. DOI: 10.1590/0366-69132018643722429.

OVCHINNIKOV, O.V.; EVTUKHOVA, A.V.; KONDRATENKO, T.S.; SMIRNOV, M.S.; KHOKHLOV, V.Y.; ERINA, O.V. Manifestation of intermolecular interactions in FTIR spectra of methylene blue molecules. **Vibrational Spectroscopy**, v. 86, p. 181-189, 2016. DOI: 10.1016/ j.vibspec.2016.06.016.

PARK, P.H.; BAE, J.S.; CHOI, B.C.; JEONG, J.H. Effect of Nb doping of ferroelectric properties of Bi_{3.25}La_{0.75}Ti₃O₁₂ ceramics. **Journal of Applied Physics**, v. 97, p. 64110-64118, 2005. DOI: 10.1063/1.1862318.

RODRÍGUEZ-GONZÁLEZ, V.; TERASHIMA, C.; FUJISHIMA, A. Applications of photocatalytic titanium dioxide-based nanomaterials in sustainable agriculture. **Journal of Photochemistry and Photobiology C**, v. 40, p. 49-67, 2019. DOI: 10.1016/j.jphotochemrev.2019.06.001.

SALEH, R.; ZAKI, A.H.; EL-ELA, F.I.; FARGHALI, A.A.; TAHA, M.; MAHMOUD, R. Consecutive removal of heavy metals and dyes by a fascinating method using titanate nanotubes. **Journal of Environmental Chemical Engineering**, v. 9, p. 104726-104743, 2021. DOI: 10.1016/j.jece.2020.104726.

SAMSAMI, S.; MOHAMADIZANIANI, M.; SARRAFZADEH, M.H.; RENE, E.R.; FIROOZ-BAHR, M. Recent advances in the treatment of dye-containing wastewater from textile industries: Overview and perspectives. **Process Safety and Environmental Protection**, v. 143, p. 138-163, 2020. DOI: 10.1016/j.psep.2020.05.034.

SARAY, A.M.; ZARE-DEHNAVI, N.; JAMALI-SHEINI, F.; YOUSEFI, R. Type-II p(SnSe)-n $(g-C_3N_4)$ heterostructure as a fast visible-light photocatalytic material: boosted by an efficient interfacial charge transfer of p-n heterojunction. **Journal of Alloys and Compounds**, v. 829, p. 154436-154447, 2020. DOI: 10.1016/j.jallcom.2020.154436.

SHI, H.; FU, J.; JIANG, W.; WANG, Y.; LIU, B.; LIU, J.; JI, H.; WANG, W.; CHEN, Z. Construction of $g-C_3N_4/Bi_4Ti_3O_{12}$ hollow nanofibers with highly efficient visible-light-driven photocatalytic performance. **Colloids and Surfaces A: Physicochemical and Engineering Aspects**, v. 615, p. 126063-126074, 2021. DOI: 10.1016/j.colsurfa.2020.126063.

SKIKER, R.; ZOURAIBI, M.; SAIDI, M.; ZIAT, K. Facile coprecipitation synthesis of novel Bi₁₂TiO₂₀/BiFeO₃ heterostructure series with enhanced photocatalytic activity for removal of methyl orange from water. **Journal of Physics and Chemistry of Solids**, v. 119, p. 265-275, 2018. DOI: 10.1016/j.jpcs.2018.04.010.

SKIKER, R.; ZOURAIBI, M.; SAIDI, M.; ZIAT, K. Facile coprecipitation synthesis of novel Bi₁₂TiO₂₀/BiFeO₃ heterostructure serie with enhanced photocatalytic activity for removal of methyl orange from water. **Journal of Physics and Chemistry of Solids**, v. 119, p. 265-275, 2018. DOI: 10.1016/j.jpcs.2018.04.010.

SOLTANI, T.; ENTEZARI, M.H. Sono-synthesis of bismuth ferrite nanoparticles with high photocatalytic activity in degradation of rhodamine B under solar light irradiation. **Chemical Engineering Journal**, v. 223, p. 145-154, 2013. DOI: 10.1016/j.cej.2013.02.124.

TACHIKAWA, T.; TOJO, S.; FUJITSUKA, M.; SEKINO, T.; MAJIMA, T. Photoinduced charge separation in titania nanotubes. **The Journal of Physical Chemistry B**, v. 110, p. 14055-14059, 2006. DOI: 10.1021/jp063800q.

TANG, J.; ZOU, Z.; YE, J. Photophysical and photocatalytic properties of AgInW₂O₈. **The Journal of Physical Chemistry B**, v. 107, p. 14265-14269, 2003. DOI: 10.1021/jp0359891.

UDDIN, M.T.; NICOLAS, Y.; OLIVIER, C.; TOUPANCE, T.; SERVANT, L.; MÜLLER, M.M.; KLEEBE, H.J.; ZIEGLER, J.; JAEGERMANN, W. Nanostructured SnO₂-ZnO heterojunction photocatalysts showing enhanced photocatalytic activity for the degradation of organic dyes. **Inorganic Chemistry**, v. 51, p. 7764-7773, 2012. DOI: 10.1021/ic300794j.

WANG, L.; MA, W.; FANG, Y.; ZHANG, Y.; JIA, M.; LI, R.; HUANG, Y. Bi₄Ti₃O₁₂ Synthesized by High Temperature Solid Phase Method and it's Visible Catalytic Activity. **Procedia Environmental Sciences**, v. 18, p. 547-558, 2013. DOI: 10.1016/j.proenv.2013.04.074.

WANG, Q.; LEI, X.; PAN, F.; XIA, D.; SHANG, Y.; SUN, W.; LIU, W. A New Type of Activated Carbon Fibre Supported Titanate Nanotubes for High-Capacity Adsorption and Degradation of Methylene Blue. **Colloids and Surfaces A: Physicochemical and Engineering Aspects**, v. 555, p. 605-614, 2018. DOI: 10.1016/j.colsurfa.2018.07.016.

YADAV, M.; YADAV, A.; FERNANDES, R.; POPAT, Y.; ORLANDI, M.; DASHORA, A.; KOTHARI, D.C.; MIOTELLO, A.; AHUJA, B.L.; PATEL, N. Tungsten-doped TiO₂/reduced Graphene Oxide nano-composite photocatalyst for degradation of phenol: a system to reduce surface and bulk electron-hole recombination. **Journal of Environmental Management**, v. 203, p. 364-374, 2017. DOI: 10.1016/j.jenvman.2017.08.010.

YENNAWAR, V.B.; BHOSLE, A.B.; SHAIKH, P.R. Asssessment of Industrial Wastewater Quality and Management. Science Park Research Journal, v. 1, p. 27-38, 2014. ISSN:23218045.

ZAMBRANO, P.; NAVÍO, J.A.; HIDALGO, M.C. BixTiyOz-Fe multiphase systems with excellent photocatalytic performance in the visible. **Catalysis Today**, v. 328, p. 136-141, 2019. DOI: 10.1016/ j.cattod.2018.11.032.

ZHANG, L.S.; WANG, W.Z.; CHEN, Z.G.; ZHOU, L.; XU, H.L.; ZHU, W. Fabrication of flowerlike Bi₂WO₆ superstructures as high performance visible-light driven photocatalysts. **Journal of Materials Chemistry**, v. 17, p. 2526-2532, 2007. DOI: 10.1039/B616460A.